

# Mario Kough

#### Alberto Molteni, MD

Humanitas Research Hospital, Internal Medicine and Syncope Unit, Department of Biomedical Sciences, Humanitas University, Rozzano. Italy

May 3<sup>rd</sup> 2017

# The case...

•Mario, 46 yrs of age. German plumber for a social cooperative

- Wakes up at 7.30
- Works with a helper for lifting weights
- No exposure to noxious inhalants
- Alcohol: 1 glass of wine during lunch and dinner



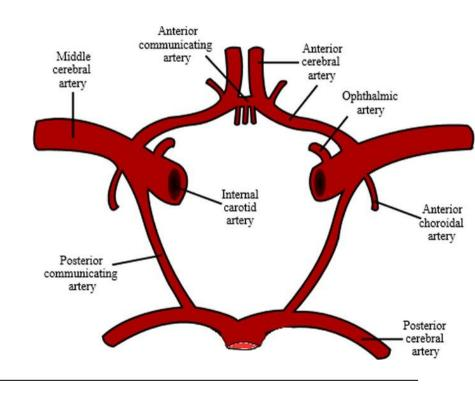
## Past medical history

Hypertension. Treatment: amlodipine 10 mg die.

In 2002...



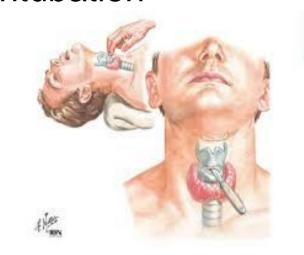
...Rupture of an aneurism of the anterior communicating artery








During neuro-surgical procedure, was necessary to perform a **tracheostomy**, due to difficult airways intubation



### **Surgery outcomes:**

- 1) Patient alive → cognitive- behavioural deficit with lack of inhibition (esp. verbal)
- 2) Patient reports «severe discomfort» at the level of the trachea, worsened by altered emotional state...



#### And...

3) ...and episodes of continous cough, occasionally associated with episodes of loss of consciuonsess

→ (no forther exams performed)

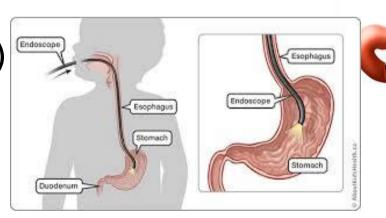




During the hospitalization

-Endoscopy with diagnosis of Gastro Esophageal Reflux (GERD)

→started Proton Pump Inhibitors







In 2015 → new hospitalization:

Head concussion due to car accident caused by a referred (witness) episode of loss

of consciousness.





# Which exams would **YOU** perform?





## **Tests performed**

- Physical exam
- 12 leads ECG
- Blood tests
- Head CT
- EEG
- Holter 24hr
- Heart ultrasound
- Sovra-aortic vessels US





## **Tests performed**

# ALL NEGATIVE.

# Discharged





#### Is that it...?

In march 2016, during a 24hr ECG recording prescribed by his family Doctor for syncope recurrences\*: documented pathological sinus pauses (4-6 seconds, asymptomatic)

...WHAT WOULD YOU DO?



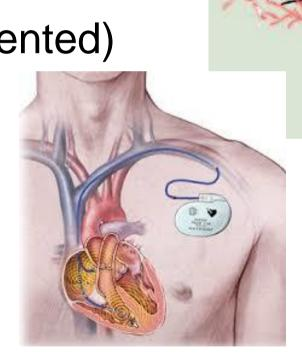




Dual-chamber pace maker implant

 Borderline indications → loss of Consciousness (not documented)

Despite it....













- The syncope episodes didn't stop
- Increasing sense of inadequacy → depressive crisis
- Loss in productivity: fired by his company





#### Here we are...





•Mario came to our Unit sent by a cardiologist of another hospital who followed him for the PM...



#### What was done...

Detail history taking → correlation of the syncope episodes with cough

Tailored diagnostic path: Tilt test with reproduction of hypothisezed mechanism→ Cough



## Mario: Orthostatic test 14.10.13

ECG

140

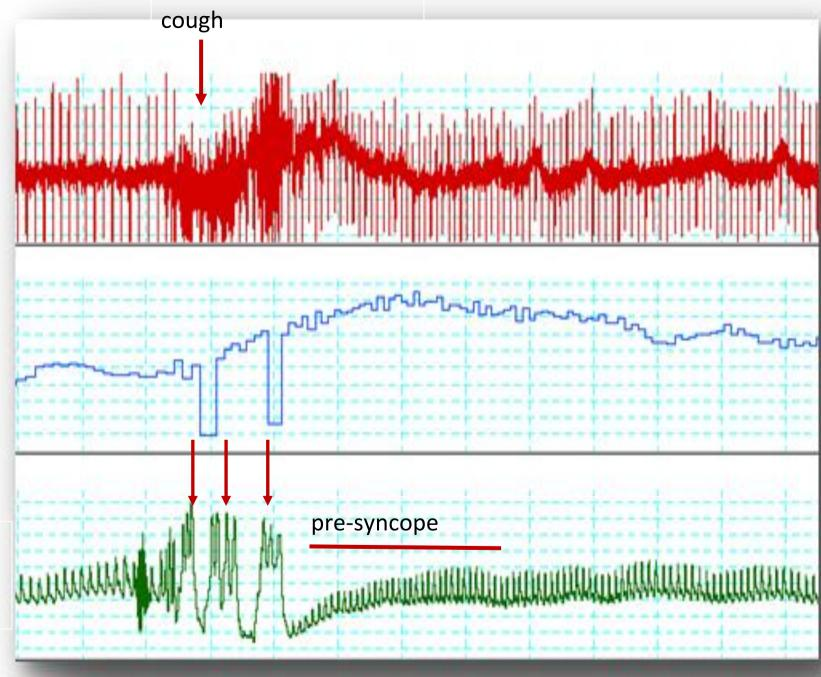
FC [bpm]

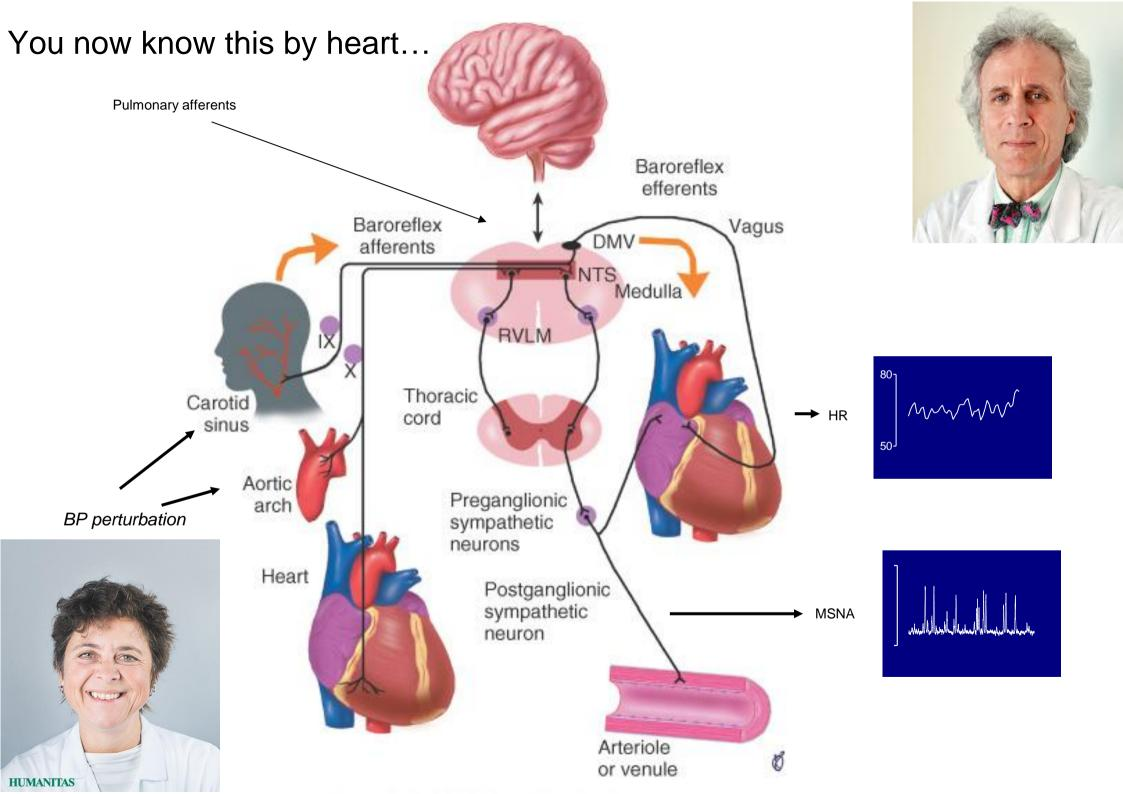
40

250

PA [mmHg]







#### **Back to Mario...**

- We identified the trigger
- We proved that cough was responsible for pre-syncope and likely for syncope episodes
- We are on the right path to make Mario go back to his life and work...



## **Therapy**

- Treatment of trigger<sub>1,2</sub>:
  - -Proton pump inhibitors → VS GERD
  - -Codeine → vs cough

- 1. Kusuyama T et al. J Cardiol 2009; 54(2):300-3
- 2. Whims LA et al. J Am Osteopath Assoc 1998; 98(3):170-2





## \*\*\*\* Happy end! \*\*\*\*\*

- Mario was able to go back to his social and working life
- His follow up continues
- He has now his own enterpreurship of plumbers





# Take home messages

Detailed history taking is fundamental (SUSPECT!)

 Importance of reproducing the hypothesized stimulus under continuous monitoring of BP and HR

Treat the trigger





Under the auspice of International Commission of Occupational Health Scientific Committee on Cardiology in Occupational Health

# THE 7th ICOH INTERNATIONAL CONFERENCE ON WORK ENVIRONMENT AND CARDIOVASCULAR DISEASES



Bridging the gap between knowledge and preventive interventions at the workplace to reduce cardiovascular diseases.

MAY 3-5, 2017 - Varese, Italy



BOOMEDIA

# Mario Kough or Cough it...and pass out

# Thank your for the attention

And special thanks to Prof. Raffaello Furlan Doctor Franca Barbic Doctor Franca Dipaola

Alberto Molteni, MD

